### 2020 MUNICIPAL BUDGET







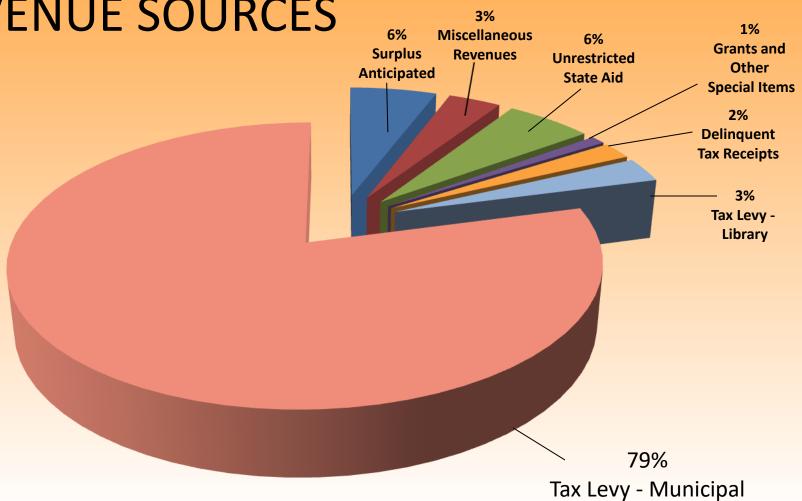
#### ANTICIPATED REVENUES

	2020	2019		
	Proposed	Modified	<u>Varian</u>	<u>ce</u>
	<u>Budget</u>	<u>Budget</u>	<u>\$</u>	<u>%</u>
Surplus Anticipated	\$ 1,615,000	\$ 1,490,000	\$ 125,000	8.4%
Miscellaneous Revenues	612,000	599,000	13,000	2.2%
Unrestricted State Aid *	1,355,252	1,355,252		
State/Federal Grants **	56,284	395,365	(339,081)	-85.8%
Other Special Items	421,000	402,000	19,000	4.7%
Receipts from Delinquent Taxes	475,000	475,000		
General Taxation - Library	715,242	689,075	26,167	3.8%
General Taxation - Municipal	19,118,269	18,594,666	523,603	2.8%
	\$ 24,368,047	\$ 24,000,358	\$ 367,689	<u>1.5%</u>

<sup>\*</sup> State Aid has remained the same since 2010

<sup>\*\* 2019</sup> modified budget includes a grant of \$340,207 for Construction of ADA Handicap Ramps.

## 2020 BUDGET REVENUE SOURCES





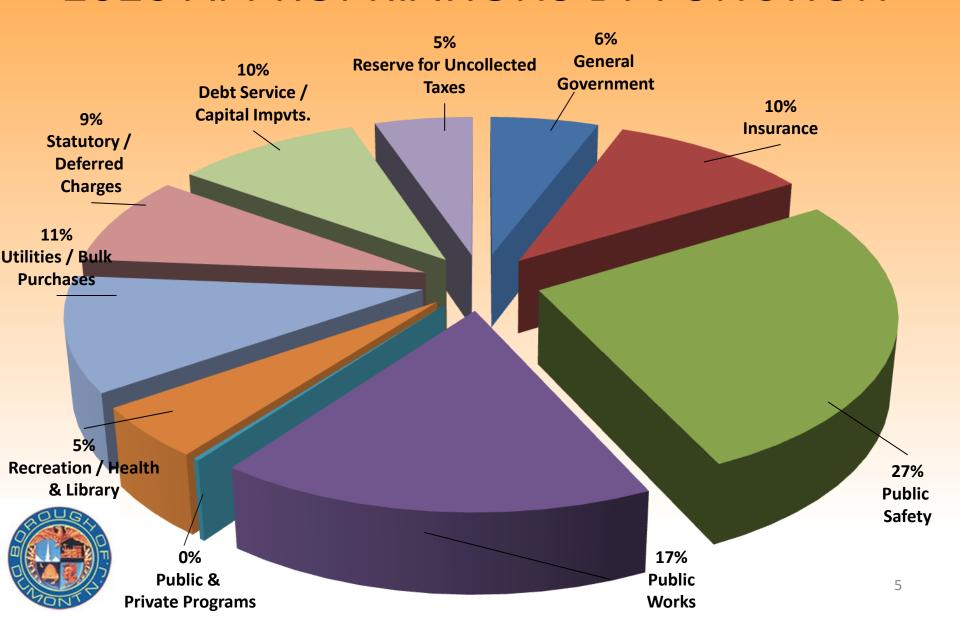
### **APPROPRIATIONS**

		2020	2019				
	Proposed		Modified		<u>Variance</u>		
		<u>Budget</u>	<u>Budget</u>		<u>\$</u>	<u>%</u>	
General Government	\$	1,566,614	\$ 1,390,949	\$	175,665	12.6%	
Insurance		2,510,000	2,439,138		70,862	2.9%	
Public Safety		6,400,420	6,332,365		68,055	1.1%	
Public Works		4,159,316	4,039,396		119,920	3.0%	
Public & Private Programs *		56,284	395,365		(339,081)	-85.8%	
Recreation/Health/Library		1,239,335	1,182,963		56,372	4.8%	
Utilities & Bulk Purchases		2,656,244	2,584,542		71,702	2.8%	
Statutory & Deferred Charges		2,135,523	2,075,008		60,515	2.9%	
Debt Service & Capital Impts		2,378,811	2,328,632		50,179	2.2%	
Reserve for Uncollected Taxes		1,265,500	1,232,000		33,500	2.7%	
	\$	24,368,047	\$ 24,000,358	\$	367,689	1.5%	

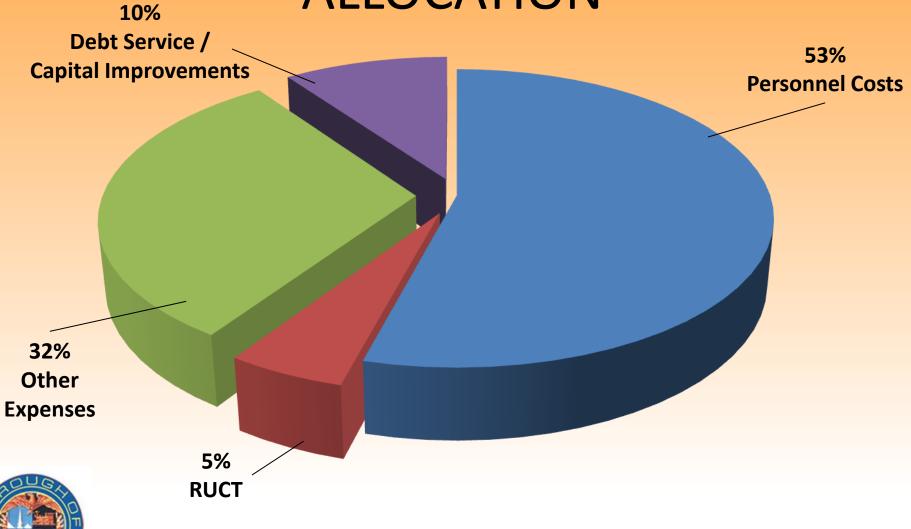


<sup>\* 2019</sup> modified budget includes a grant of \$340,207 for Construction of ADA Handicap Ramps.

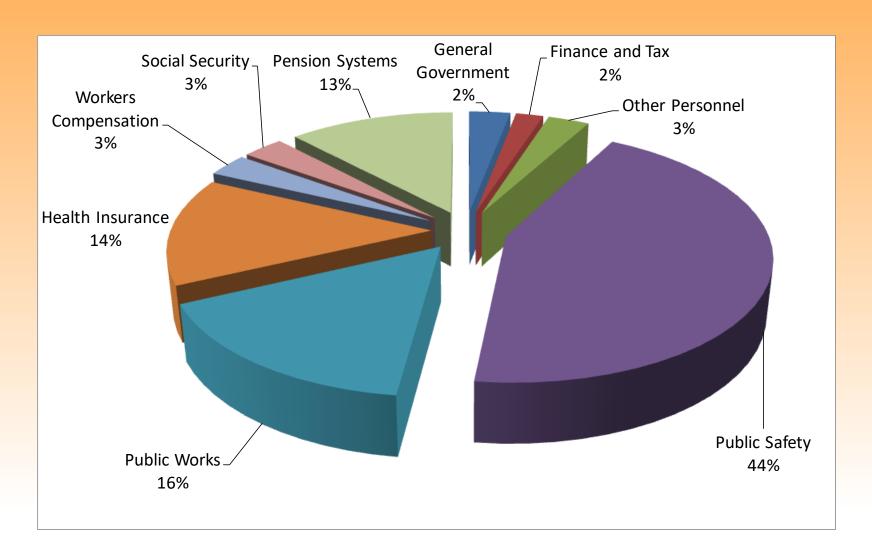
#### 2020 APPROPRIATIONS BY FUNCTION



# 2020 APPROPRIATION ALLOCATION

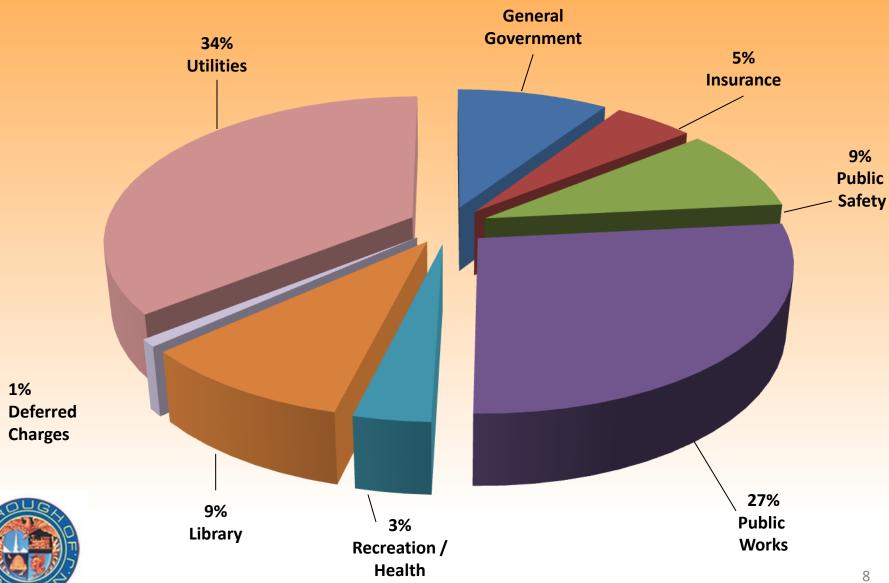


### PERSONNEL COSTS

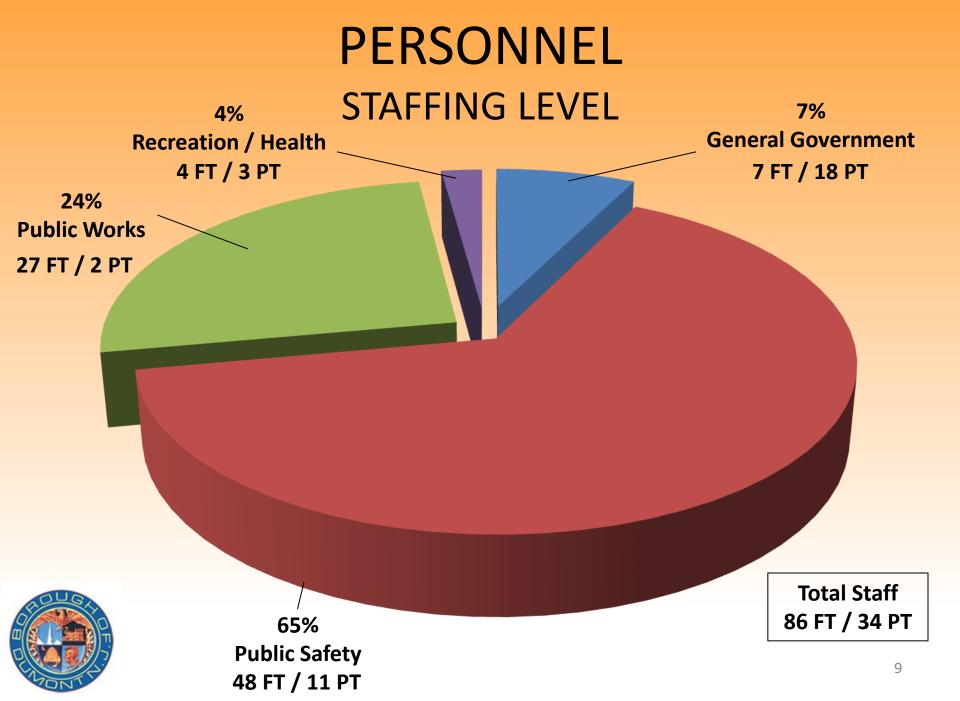


### **OTHER EXPENSES**

12%







# APPORTIONMENT OF MUNICIPAL TAX RATE AND IMPACT ON AVERAGE HOME

Tax Rate		Actual <u>2019</u>		Introduced	Increase
<u>rax nate</u>		<u>2019</u>		<u>2020</u>	<u>Increase</u>
Muncipal Operations	\$	1.101	\$	1.131	\$ 0.030
Library		0.041		0.042	 0.001
Total	<u>\$</u>	1.142	\$	1.173	\$ 0.031
Tax Impact					
Muncipal Operations	\$	3,380	\$	3,473	\$ 93
Library		126		129	 3
Total	<u>\$</u>	3,506	\$	3,602	\$ 96
			Analysis of	Tax Increase	
			Operations		\$ 57
		Debt Service (LT Bonds) -			
			Municipa	al Complex	36
			Library		 3
					\$ 96



# 2020 ESTIMATED TAX DOLLAR ALLOCATION

